

ARTICLEINEO

Biosfer: Jurnal Pendidikan Biologi



Journal homepage: http://journal.unj.ac.id/unj/index.php/biosfer

The effect of indonesian local culture integrated students' environmental awareness on sdgs: pls-sem approach

Berti Yolida^{1*}, Risma M. Sinaga², Dina Maulina³, Supriyadi Supriyadi⁴

- ¹ Doctor of Education Study Program, Faculty of Teacher Training and Education, Universitas Lampung, Lampung, Indonesia
- ² Postgraduate Study Program in Social Sciences, Faculty of Teacher Training and Education, Universitas Lampung, Lampung, Indonesia
- ³ Biology Education, Teaching and Education Faculty, Universitas Lampung, Lampung, Indonesia.
- ⁴ Biology Education, Tarbiyah Faculty, Raden Intan State Islamic University, Lampung, Indonesia.

*Corresponding author: berti.yolida@fkip.unila.ac.id

ABSTRACT

AKIICLEINFU	
Article history	Various ways have been carried out in the world of education to raise
Received: 23 May 2023	environmental awareness for students, but the efforts so far have not had a
Revised: 15 August 2023	significant impact on sustainable development. Students have not fully
Accepted: 26 August 2023	demonstrated awareness of the environment. Therefore, this research was
Keywords:	conducted with the aim of measuring student environmental awareness (EA)
Biology Education Students	which integrates Indonesian local culture towards the Sustainable Development
Environmental Awareness	Goals (SDGs). This research design uses survey research. The method used in this
Indonesian Local Culture	study is a quantitative method with purposive sampling technique with a sample
SDGs	of 362 Biology Education students spread throughout Indonesia. This research
	questionnaire uses a Likert scale of 1-5. Data collection used a questionnaire
	containing statements totaling 17 items. All indicators as exogenous variables
	except SDGs as endogenous variables. This study used Structural Equation
	Modeling (SEM) analysis through the SmartPLS application. The research results
	show that there is an influence between culturally integrated environmental
	awareness, awareness of responsibility, and finding solutions to environmental
	problems against the SDGs. However, the indicator of realizing its role in the
	environment has no effect on the SDGs, even though the simultaneous influence of
	all exogenous variables is in the moderate category on the SDGs. The conclusion
	from this study is that there is a positive influence between culturally integrated
	environmental awareness, student awareness of responsibility for the
	environment, and awareness in finding solutions to environmental problems
	towards the SDGs, but still needs to be improved. Strengthening Indonesian local
23 C 26 C 20	culture rooted in local wisdom in growing environmental awareness is urgently
684 - C	needed to achieve sustainable development goals. The recommendation in this
20.2.2.2.2.2	study is that the use of an active learning approach, for example STEAM, which can
国家联盟教	stimulate creative problem-solving skills for environmental problems, can be a
	solution in developing students' environmental awareness.

© 2023 Universitas Negeri Jakarta. Ini adalah artikel akses terbuka di bawah lisensi CC-BY (https://creativecommons.org/licenses/by/4.0_)

Yolida, B., M. Sinaga, R., Maulina, D., & Supriyadi, S. (2023). The The effect of indonesian local culture integrated students' environmental awareness on sdgs: pls-sem approach. *Biosfer: Jurnal Pendidikan Biologi*, 16(2), 427-438. https://doi.org/10.21009/biosferjpb.35493

INTRODUCTION

Cultural values have an important role in education. Cultural recognition lies in valuing students who have different backgrounds and diverse cultures. This cultural background causes differences in learning experiences that affect or are influenced by the education of each student. Therefore, education must take into account and respect the local culture of students (Simamora & Saragih, 2019). In the context of education, the concept of culture also includes how education is implemented and developed, including learning approaches and strategies, curricula, evaluation methods, and so on. A culturally oriented education can help students feel valued, accepted, and motivated to learn. The concept of local culture in education can also help develop a deeper understanding of cultural diversity and can support the educational process (Kaso et al., 2019).

Paradoxes in education can be a challenge for educators and policy makers, as they must find ways to balance societal expectations with practical realities on the ground. However, with hard work and cooperation, there may be a solution that satisfies all parties. The concept of local culture in education is an integral part of an effective and inclusive learning process. This includes recognizing and respecting diverse cultural values, as well as learning and development strategies that are appropriate to the needs and characteristics of students. By taking student culture into account, education can be a more effective means of helping students reach their full potential (Fuller & Clarke, 1994; Masemann, 2003). Local culture provides color in growing students' environmental awareness.

Environmental awareness (EA) of the ecological problems caused by the climate crisis and its impact on global health has grown globally (Luque-Alcaraz et al., 2022). However, the fact is that there are still a few students who have EA by participating in environmental care activities (Oğuz et al., 2010), and educators also continue to discuss this (Hadzigeorgiou & Skoumios, 2013). In addition, the EA of students is still low (Amin et al., 2022; Lepiyanto & Pratiwi, 2015; Muthmainah et al., 2016). So far, there have been many studies on EA. EA studies have become the main focus in education and non-education in order to achieve the SDGs (Sustainable Development Goals) goals. However, growing EA based on local culture is still minimal, especially local culture in Indonesia. Indonesian culture based on local wisdom in Indonesia can become a new force for achieving the SDGs goals (Humaida et al., 2018). In fact, the importance of EA is for students to use local cultural values that are closely related to their lives. The SDGs are built using three main pillars, namely environment, social and economy (Dalampira & Nastis, 2020).

Through EA, environmental and social development that is closely related to local wisdom can strengthen the realization of the SDGs (Humaida et al., 2018; Sandoval-Rivera, 2020). Environmental awareness becomes green morals in facing the challenges of the character that inhibits the SDGs (Praja, 2021). The challenges of environmental development that can be built through EA are on SDGs 6 (clean water and proper sanitation), 11 (sustainable cities and settlements), 12 (responsible consumption and production), 13 (climate change management), 14 (marine ecosystems), and 15 (terrestrial ecosystem) (Bappenas, n.d.). One of the worrying data is Nearly 70 per cent of household drinking water sources contaminated by faecal waste (UNICEF, 2022).

There is a touch of education so that every human being is responsible for the environment that departs from culture. Although cultural differences can hinder globalization in expressing its nationalist attitudes (Sivamoorthy et al., n.d.), culture can increase environmental awareness activities and foster peace and tolerance, especially in education (Thor & Karlsudd, 2020). Culture-based learning is a learning strategy that emphasizes the achievement of an integrated understanding rather than just an inert understanding (Tanu, 2016).

The purpose of this study was to determine the effect of student environmental awareness integrated with local culture in Indonesia on the achievement of the SDGs. The research objectives are broken down into 4 namely to find out: (1) the influence of culture in environmental awareness of the SDGs; (2) the influence between responsibility for the environment and the SDGs; (3) the influence between the role of students on the environment and the SDGs; and (4) the influence between the solutions formed on environmental problems and the SDGs. The local culture of each region has wisdom in protecting and preserving the environment, for example the culture of planting an environmentally friendly *tugal* system, the culture of preserving national parks as a source of world oxygen, the *'repong damar'* culture of preserving damar as a typical plant on the West Coast of Lampung as part of community pride, the culture of preserving ironwood in Kalimantan, and other environmental

preservation cultures that characterize Indonesia, so they need to be instilled in students. This local culture combined with an active learning approach that can stimulate creative problem solving skills on environmental problems can be a solution in developing students' environmental awareness. This solution can be a hope that students can grow their environmental awareness with a cultural touch as an effort to realize the goals of the SDGs. Environmental awareness can be developed by adopting and appreciating local cultural arts (Alawi et al., 2022). Thus it is necessary to examine the effect of local culture-based student environmental awareness on the achievement of the SDGs goals.

The hypotheses formed in this study consist of 4 hypotheses namely: (1) there is a positive cultural influence on environmental awareness of the SDGs; (2) there is a positive influence between responsibility for the environment and the SDGs; (3) there is a positive influence between the role of students on the environment and the SDGs; and (4) there is a positive influence between the solutions formed on environmental problems and the SDGs. These four hypotheses form the structure of the model (figure_1) which are then tested in the presentation of the research results.

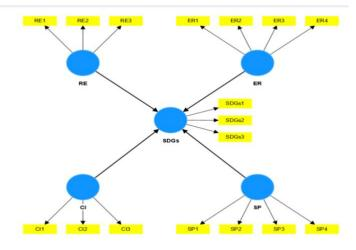


Figure 1. Model structure formed

METHODS

This research design uses survey research. The method used in this study is a quantitative method with purposive sampling technique. This research questionnaire uses a Likert scale of 1-5. Questionnaires were distributed in March 2023 in the form of a structured questionnaire to 417 Biology Education students in Indonesia. Respondents were students spread from the first year to the fifth year of college. After collecting responses from respondents, then the data is filtered based on the eligibility of the respondents and other errors. A total of 55 respondents were eliminated so that the total number of respondents became 362 who matched and met the criteria (Hair Jr et al., 2017). The number of samples is above 200 respondents so that it can be continued with statistical analysis (Bagozzi & Yi, 2012).

Data Analysis

Demographic Distribution of Respondents

Analysis of the description of the respondents consisted of 8.56% male and 91.44% female (Table 1) with a distribution dominated by students studying in the first year (32.04%), and most of them came from districts (82.04%). In addition to student characteristics, this data obtained information related to student family backgrounds such as the father's occupation was dominated as a farmer/breeder (36.19%), and parents' income was dominated by low income (49.17%).

No.	Demographic	Items	Frequency (Percentage /%)
1	Gender	Male	31 (8,56)
1		Female	331 (91,44)
		First	116 (32,04)
		Second	80 (22,1)
2	College year	Third	112 (30,94)
		Fourth	46 (12,71)
		Fifth	8 (2,21)
3	From	City	65 (17,96)
З		District	297 (82,04)
		Farmers/breeders	131 (36,19)
		Civil servants/	53 (14,64)
4	father's profession	_teachers/TNI/POLRI	
	-	Entrepreneur	64 (17,68)
		Others	114 (31, 49)
		Low	178 (49,17)
5	5 Parental income	Moderate	97 (26,80)
		High	87 (24,03)

Table 1 Demographic Distribution of Respondents (n=362)

Partial Least Squares (PLS)

This study uses Partial Least Squares (PLS) because PLS does not require normal data and the sample size does not have to be large (F. Hair Jr et al., 2014). The reason for choosing PLS refers to sample size, although the minimum number varies, for example 200 respondents (Hoelter, 1983), at least 100-150 respondents (Hair, 1995), between 200 and 800 respondents (Chin, 2000). Analysis using PLS was carried out through 2 stages, namely measurement and structural model construction. At the measurement stage carried out to obtain latent validity and reliability construct data. Reliability becomes strong as seen from the value of Cronbach's Alpha and composite reliability to determine the internal consistency of data.

The distribution of questionnaires used comes from the adaptation and modification of various instruments that have been compiled in previous studies. The following is a questionnaire distributed to students (Table 2). There are 6 indicators in the questionnaire that has been prepared, indicators of environmental awareness in realizing the SDGs are endogenous variables and other indicators are hexogenous variables. Exogenous variables consist of in this study there are 4 indicators, namely awareness of responsibility for the environment, awareness of its role in the environment, awareness of the environment with a cultural touch, and awareness in thinking about solutions to environmental problems. While the endogenous variable is the SDGs. Each indicator is measured using a questionnaire statement with 3-4 questionnaire questions. The EA questionnaire indicators are in Table 2.

Table 2

No	Indicator	Variable	Code	Questionnaire Reference
1	Role in the	Exogenous	RE1; RE2; RE3	(Kim & Choi, 2005; TtLlKIDOU et
	environment (RE)			al., 2002)
2	Environmental	Exogenous	ER1; ER2; ER3;	(Chen & Tung, 2014; Kim & Choi,
	responsibility (ER)		ER4	2005; TtLlKIDOU et al., 2002); Ad
				Hoc Quessioner
3	Cultural influences (CI)	Exogenous	CI1; CI2; CI3;	(TtLlKIDOU et al., 2002);
				Ad Hoc Quessioner
4	Solutions to	Exogenous	SP1; SP2; SP3;	(TtLlKIDOU et al., 2002);
	environmental		SP4;	Ad Hoc Quessioner
	problems (SP)			

Environmental Awareness Questionnaire Indicators

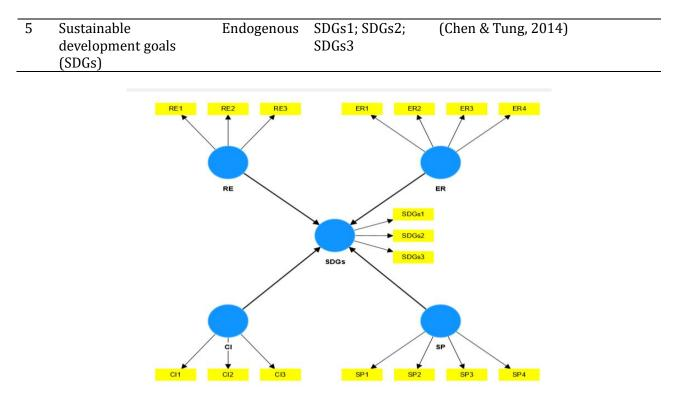


Figure 2. Model structure formed

The hypotheses formed in this study consist of 4 hypotheses namely: (1) there is a positive cultural influence on environmental awareness of the SDGs; (2) there is a positive influence between responsibility for the environment and the SDGs; (3) there is a positive influence between the role of students on the environment and the SDGs; and (4) there is a positive influence between the solutions formed on environmental problems and the SDGs. These four hypotheses were then tested in the presentation of the research results.

The validity test in Table 3 shows that all items are classified as valid, as can be seen from the value of outer loadings > 0.70. The Cronbach's alpha value for most of the exogenous variables was obtained, namely> 0.70, indicating that this instrument was reliable. Whereas for student response items to the environment <0.70 were stated to be quite reliable. However, this item is supported by the Average Variance Extracted (AVE) value > 0.50 (Fornell & Larcker, 1981) so that convergent validity is good, meaning that all latent variables can describe 50% of the variance of each indicator (Götz et al., 2009). In addition, AVE is also to explain minimal errors. So that none of the questionnaire instruments is discarded.

Construct	Reliability an	nd Validity			
Item	Outer loadings	Cronbach's alpha	Composite reliability (rho_a)	Composite reliability (rho_c)	Average variance extracted (AVE)
The influ	ience of cultur	re in shaping env	ironmental awaren	ess	
CI1	0.847				
CI2	0.896				
CI3	0.815	0.814	0.83	0.889	0.728
Student	Student responsibility towards the environment				
ER1	0.704				
ER2	0.751				
ER3	0.779	0.751	0.76	0.842	0.571

Table 3

ER4	0.785				
The role of	of students t	owards the envi	ronment		
RE1	0.807	_			
RE2	0.786	_			
RE3	0.768	0.695	0.697	0.83	0.619
Environm	iental aware	eness as an effor	t to achieve sustair	able development goa	als
SDGs1	0.843	_			
SDGs2	0.849	_			
SDGs3	0.803	0.777	0.777	0.871	0.692
Extracted	solutions to	o environmental	problems		
SP1	0.739				
SP2	0.783	-			
SP3	0.744	-			
SP4	0.725	0.738	0.745	0.835	0.559

RESULT AND DISCUSSION

To realize the SDGs, adequate environmental awareness is needed. Every student has a varied awareness. This can be seen from the description of the respondent's data about the state of student demographics (Table 1). Student EA varies depending on various factors such as year of study, student origin, and other social aspects. However, it is also possible that students' environmental awareness can be influenced by other factors and can be seen from the emergence of three aspects, namely knowledge, attitudes, and behavior (Ahmad et al., 2015; Aminrad et al., 2013; Kanada et al., 2022; Zsóka et al., 2013)

Table 4

Significance of the Relationship in the Structural Model (Hypothetical testing with bootstrapped t value)

Hypothesized paths	T statistics	P values	Interpretation
CI -> SDGs	4.552	0	Positive Influence
ER -> SDGs	2.058	0.04	Positive Influence
RE -> SDGs	1.182	0.237	No effect
SP -> SDGs	6.208	0	Positive Influence
* Chatiatically significant at n (0)	Γ (t value > 1.0(0)		

* Statistically significant at p<0.05 (t-value > 1.960)

The hypotheses formed in the research are answered in Table 4. The results of the analysis show that hypotheses 1, 2, and 4 have a positive effect on the SDGs, while hypothesis 3 is rejected. In developing EA, cultural factors, having responsibility, and being able to produce solutions to environmental problems are needed. In Table 4, indicators of responsibility and generating solutions for the environment have a relatively small effect on efforts to realize the SDGs. This means that students realize that we have a responsibility towards the environment so that the carrying capacity of the environment can be increased. Armed with environmental knowledge, students can think of solutions to environmental problems to support the SDGs.

Indicators of realizing the role of students as a form of EA have no effect on SDGs support. This is a paradox, if students are aware of their responsibilities then they have the opportunity to take a role in protecting the environment (lizuka, 2016; Situmorang & Tarigan, 2018). After the descriptive analysis was carried out, students were still confused about taking a role in overcoming environmental problems. At the level of providing solutions, students are reliable in providing ideas in solving environmental problems. However, further training is needed in playing an active role in managing the surrounding waste into environmentally friendly resources that are useful for human life and minimize the side effects of waste processing results. To further convince us about the influence of all exogenous variables on endogenous variables, it is necessary to look at the magnitude of the influence of each indicator, which can be seen using the effect size. The effect size of each indicator is described in Table 5.

The effect size uses f-square Indicator	SDGs
CI	0.094
ER	0.02
RE	0.005
SDGs	
SP	0.131

F-square is used to measure the effect size of exogenous variables on endogenous (Wong, 2003) CI and ER, SP has a small effect size on SDGs, namely between 0.02-0.15, but RE is considered to have no effect because the size value effect less than 0.02 (Sarstedt et al., 2021). To strengthen the analysis of the magnitude of influence, interviews were conducted with 20 students (10 men and 10 women. The result was that the low score was dominated by female students as an indicator of their awareness of their role in the environment. However, this interpretation needs further verification considering that respondents who in this study was disproportionate between male and female students. Although it has not been specifically explained the effect of gender on EA, according to the results of research (Ningrum & Herdiansyah, 2018; Sivamoorthy et al., 2013). There is a striking difference between male students and women, that is, male students in practice have more awareness than women.

Even though the effect size of cultural influence on environmental awareness is in the small category (Table 5), culture in Indonesia has become a new hope for the world of education to take a role in realizing the goals of the SDGs. The local culture that develops in every region in Indonesia really supports SDGs efforts. The carrying capacity of the environment will decrease if students as part of society do not care about environmental problems. The distribution of education levels and income plays an important role in EA (Strieder Philippssen et al., 2017). Referring to Table 1, the condition of the education level is dominated by education and low income. High EA is influenced by the learning background of the respondent's family (Aminrad et al., 2013; de la Vega, 2004; Özden, 2008). Cultivating environmental knowledge and facilitating it with a cultural approach to environmental issues can be an early indicator of students' level of environmental awareness. Students who have good knowledge about environmental issues and their impact on human life and the planet tend to be more aware of the importance of protecting the environment and play an active role in its preservation (Aminrad et al., 2013; Erhabor & Don, 2016).

In order for this research to be more meaningful, the gain of the construct influence of the hexogen variables jointly affects the endogenous variables, namely the SDGs, the value obtained is as shown in Table 6. The effect of the construct becomes important in determining the magnitude of the influence of the influencing variables (exogenous variables) on the affected variables (endogenous variables).

Tab	le	6	
-			

Table 5

Research adjusted R-square and R-square values				
	R-square	R-square adjusted		
SDGs	0.567	0.562		

Adjusted R-Square is the corrected R-Square value based on the standard error value. Adjusted R Square value provides a stronger picture than R Square in assessing the ability of an exogenous construct to explain an endogenous construct. The obtained R-square value shows that the effect of the construct simultaneously affects the SDGs by 56.2% and according to (Chin, 2000; Sarstedt et al., 2021) This influence is categorized as moderate.

The results of the hypothesis test regarding the relationship between each hexogenous variable have a positive effect on the SDGs except for the hypothesis of awareness of the role of students towards the environment in order to realize the SDGs (Table 6). EA can be grown and developed through a local cultural approach. With culture, it is easier for students to translate their attitudes into behavior because they are used to being in the community. Culture has values and if drawn to an ecological approach, then culture becomes the spirit of efforts to preserve the environment to achieve the SDGs goals.

Even though the effect is in the moderate category, this study shows that each exogenous variable has a moderate effect on the endogenous variables (SDGs). This can be interpreted that all exogenous variables contribute to realizing the goals of the SDGs (Feijoo & Moreira, 2020; Galli et al., 2020). The role of culture originating from the noble values of the Indonesian nation is very important in developing student EA. Student EA is seen from attitudes, behaviors, and actions. However, further efforts are still needed in providing training or practice of managing waste in the environment to become a useful resource. Local culture that reflects values and beliefs in peace and justice (SDG 16). Local culture can provide guidance on how humans interact with nature. Traditional patterns of using and protecting natural resources can support sustainability goals such as clean water management (SDG 6), forest and ecosystem management (SDG 15), and clean energy (SDG 7). Local culture often reflects local knowledge and traditions. This can be integrated into formal and informal education to support the goal of increasing literacy (SDG 4) and knowledge related to the environment and sustainability.

Therefore, the model formed through SmartPLS analysis obtained estimated model parameters as shown in Figure 3.

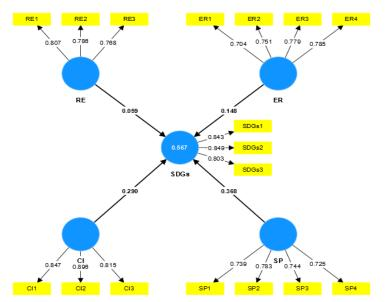


Figure 3. Model Parameter Estimation

The structure of the model formed shows that EA plays an important role towards sustainable development. Even though the influence is in a small category, culture provides a way to strengthen EA (Erol et al., 2022). If this influence is strengthened by the cultural values that develop in Indonesia, Indonesia can make a major contribution to efforts to save the environment. The role of teacher training and education students as part of society and education plays an important role in realizing the SDGs.

The EA of Biology Education students in Indonesia needs to be improved. There is an influence of EA but it is relatively small/low towards the success of the SDGs. EA is urgently needed in facing global environmental challenges today and in the future (Uzzell, 2000). Therefore, there needs to be relevant efforts to maintain the carrying capacity of the environment. As an effort to support SDGs steps, EA is the starting point. Knowledge and attitudes towards the environment in education play an important role in realizing a sustainable way of thinking (Aminrad et al., 2013; Deniz, 2016; Prihatiningsih, 2018).

The importance of growing EA for students as part of society. Increasing student EA through environmental education and environmental programs that are integrated into learning needs to be continuously improved. A cultural base that is integrated with learning approaches such as STEAM can foster student EA (Christidi & Christopoulou, 2022; Rahmawati et al., 2023; Taylor & Taylor, 2019). It is

important for students as prospective teachers to have this attitude, they must be sensitive, aware, and willing to follow developments in sustainable development (Türkoğlu, 2019). There are various ways to raise environmental awareness for students, one of which is through culture-based STEAMEDP education (Erol et al., 2022). Everything can be maximized if culture becomes the basis for growing EA (Joshi, 2006). With the maturation of Indonesian design and culture rooted in local wisdom, efforts to raise awareness of the role of students in overcoming environmental problems can be resolved.

CONCLUSION

The conclusion of this study is that students' environmental awareness still needs to be improved. Strengthening Indonesian local culture rooted in local wisdom in growing environmental awareness is urgently needed to achieve sustainable development goals. The recommendation in this study is that the use of an active learning approach, for example STEAM, which can stimulate creative problem solving skills for environmental problems, can be a solution in developing students' environmental awareness. Efforts to stimulate students' environmental awareness must continue. Biology Education Students as Biology teacher candidates play an important role in growing environmental awareness in society, especially the school environment and their students. One effective way is to integrate environmental problems that have obstacles where prospective teachers have not contributed to efforts to save the environment through EA. Student EA really needs to be built properly so that environmental development can be sustainable and SDGs can be achieved.

ACKNOWLEDGMENT

We would like to thank for all the participations who have assisted in the research process and all biology education students who have participated in filling out the research questionnaire.

REFERENCES

- Ahmad, J., Noor, S. M., & Ismail, N. (2015). Investigating students' environmental knowledge, attitude, practice and communication. *Asian Social Science*, *11*(16), 284-293. https://doi.org/10.5539/ass.v11n16p284
- Alawi, D., Ahmad, N., & Suhartini, A. (2022). Pendidikan Karakter Melalui Konsep Budaya Islami dan Sekolah Ramah Anak di SMP Islam Cendekia Cianjur. Jurnal Pendidikan dan Konseling (JPDK), 4(3), 2514-2520. https://doi.org/10.31004/jpdk.v4i3.5120
- Amin, A., Kurniawan, D. A., Chen, D., & Wirayuda, R. P. (2022). Servation of Bengkulu Local Wisdom: The Application of Syarafal Anam in Preventing Student Radicalism. *International Journal of Instruction*, 15(3), 931-948. https://doi.org/10.29333/iji.2022.15350a
- Aminrad, Z., Zakariya, S., Hadi, A. S., & Sakari, M. (2013). Relationship between awareness, knowledge
and attitudes towards environmental education among secondary school students in Malaysia.

 World Applied Sciences Journal, 22(9), 1326–1333.

 https://citeseerx.ist.psu.edu/document?repid=rep1&type=pdf&doi=addab62e12c205b7a65ee

 e4611577cc4bbfea7dc
- Bagozzi, R. P., & Yi, Y. (2012). Specification, evaluation, and interpretation of structural equation models. *Journal of the Academy of Marketing Science*, 40, 8–34. https://doi.org/10.1007/s11747-011-0278-x
- Bappenas. (n.d.). *Sekilas SDGs*. Retrieved August 16, 2023, from https://sdgs.bappenas.go.id/sekilas-sdgs/
- Chen, M.-F., & Tung, P.-J. (2014). Developing an extended Theory of Planned Behavior model to predict consumers' intention to visit green hotels. *International Journal of Hospitality Management*, *36*, 221–230. https://doi.org/10.1016/j.ijhm.2013.09.006
- Chin, W. (2000, December). Partial least squares for IS researchers: an overview and presentation of recent advances using the PLS approach. In *ICIS* (Vol. 2000, pp. 741-742). https://www.bauer.uh.edu/plsgraph/plstalk.pdf

- Christidi, Z., & Christopoulou, E. (2022). Environmental Awareness in Preschool Education via Educational Robotics and STEAM Education. 2022 7th South-East Europe Design Automation, Computer Engineering, Computer Networks and Social Media Conference (SEEDA-CECNSM), 1–8.
- Dalampira, E.-S., & Nastis, S. A. (2020). Back to the future: Simplifying Sustainable Development Goals based on three pillars of sustainability. *International Journal of Sustainable Agricultural Management and Informatics*, 6(3), 226–240. https://doi.org/10.1504/IJSAMI.2020.112089
- de la Vega, E. L. (2004). Awareness, knowledge, and attitude about environmental education: Responses from environmental specialists, high school instructors, students, and parents. University of Central Florida.
- Deniz, D. (2016). Sustainable thinking and environmental awareness through design education. *Procedia Environmental Sciences*, *34*, 70–79. https://doi.org/10.1016/j.proenv.2016.04.008
- Erhabor, N. I., & Don, J. U. (2016). Impact of Environmental Education on the Knowledge and Attitude of Students towards the Environment. *International Journal of Environmental and Science Education*, *11*(12), 5367–5375. https://eric.ed.gov/?id=EJ1115646
- Erol, A., Erol, M., & Başaran, M. (2022). The effect of STEAM education with tales on problem solving and creativity skills. *European Early Childhood Education Research Journal*, 1–16. https://doi.org/10.1080/1350293X.2022.2081347
- F. Hair Jr, J., Sarstedt, M., Hopkins, L., & G. Kuppelwieser, V. (2014). Partial least squares structural equation modeling (PLS-SEM) An emerging tool in business research. *European Business Review*, 26(2), 106–121. https://doi.org/10.1108/EBR-10-2013-0128
- Feijoo, G., & Moreira, M. T. (2020). Fostering environmental awareness towards responsible food consumption and reduced food waste in chemical engineering students. *Education for Chemical Engineers*, 33, 27–35. https://doi.org/10.1016/j.ece.2020.07.003
- Fornell, C., & Larcker, D. F. (1981). *Structural equation models with unobservable variables and measurement error: Algebra and statistics*. Sage Publications Sage CA: Los Angeles, CA.
- Fuller, B., & Clarke, P. (1994). Raising school effects while ignoring culture? Local conditions and the influence of classroom tools, rules, and pedagogy. *Review of Educational Research*, 64(1), 119– 157. https://doi.org/10.3102/00346543064001119
- Galli, A., Iha, K., Pires, S. M., Mancini, M. S., Alves, A., Zokai, G., Lin, D., Murthy, A., & Wackernagel, M. (2020). Assessing the ecological footprint and biocapacity of Portuguese cities: Critical results for environmental awareness and local management. *Cities*, *96*, 102442. https://doi.org/10.1016/j.cities.2019.102442
- Götz, O., Liehr-Gobbers, K., & Krafft, M. (2009). Evaluation of structural equation models using the partial least squares (PLS) approach. In *Handbook of partial least squares: Concepts, methods and applications* (pp. 691–711). Springer. https://doi.org/10.1007/978-3-540-32827-8_30
- Hadzigeorgiou, Y., & Skoumios, M. (2013). The Development of Environmental Awareness through School Science: Problems and Possibilities. *International Journal of Environmental and Science Education*, 8(3), 405–426. https://eric.ed.gov/?id=EJ1016851
- Hair, J. F. (1995). *Multivariate data analysis with readings* (4th ed). Prentice Hall.
- Hair Jr, J. F., Sarstedt, M., Ringle, C. M., & Gudergan, S. P. (2017). *Advanced issues in partial least squares structural equation modeling.* saGe publications.
- Hoelter, J. W. (1983). The analysis of covariance structures: Goodness-of-fit indices. *Sociological Methods* & *Research*, *11*(3), 325–344. https://doi.org/10.1177/0049124183011003003
- Humaida, N., Louisa, V. M., & Lestari, N. C. (2018). Characteristics of the local wisdom from South Borneo in ecological aspect. *ESE International Journal (Environmental Science and Engineering)*, 1(2), 30–34. http://journal.greenvisioneers.or.id/index.php/ESE/article/view/52
- Iizuka, M. (2016). Role of environmental awareness in achieving sustainable development.
- Joshi, B. (2006). Nature as Culture: Ecological Awareness in Silko's Writings. Department of English.
- Kanada, M., Norman, P., Kaida, N., & Carver, S. (2022). Linking environmental knowledge, attitude, and behavior with place: A case study for strategic environmental education planning in Saint Lucia. *Environmental Education Research*, 1–22. https://doi.org/10.1080/13504622.2022.2074376
- Kaso, N., Aswar, N., Firman, F., & Ilham, D. (2019). The Relationship between Principal Leadership and Teacher Performance with Student Characteristics Based on Local Culture in Senior High

Schools. *Kontigensi: Jurnal Ilmiah Manajemen*, 7(2), 87–98. https://doi.org/10.56457/jimk.v7i2.129

- Kim, Y., & Choi, S. M. (2005). Antecedents of green purchase behavior: An examination of collectivism, environmental concern, and PCE. *ACR North American Advances*.
- Lepiyanto, A., & Pratiwi, D. (2015). Pengembangan bahan ajar berbasis inkuiri terintegrasi nilai karakter peduli lingkungan pada materi ekosistem. *BIOEDUKASI (Jurnal Pendidikan Biologi)*, 6(2). https://doi.org/10.24127/bioedukasi.v6i2.344
- Luque-Alcaraz, O. M., Gomera, A., Ruíz, Á., Aparicio-Martinez, P., & Vaquero-Abellan, M. (2022). Validation of the Spanish Version of the Questionnaire on Environmental Awareness in Nursing (NEAT). *Healthcare*, *10*(8), 1420. https://doi.org/10.3390/healthcare10081420
- Masemann, V. L. (2003). Culture and education. *Comparative Education: The Dialectic of the Global and the Local*, *2*, 115–132.
- Muthmainah, M., Nurmiyati, N., & Dwiastuti, S. (2016). Pengaruh penggunaan modul berbasis potensi lokal pada topik ekosistem terhadap pemahaman konsep dan sikap peduli lingkungan siswa kelas X. *Proceeding Biology Education Conference: Biology, Science, Enviromental, and Learning, 13*(1), 293–298. https://jurnal.uns.ac.id/prosbi/article/view/5726
- Ningrum, Z. B., & Herdiansyah, H. (2018). Environmental awareness and behavior of college students in regards to the environment in urban area. *E3S Web of Conferences*, *74*, 10004.
- Oğuz, D., Çakci, I., & Kavas, S. (2010). Environmental awareness of university students in Ankara, Turkey. *African Journal of Agricultural Research*, 5(19), 2629–2636. https://doi.org/10.1051/e3sconf/20187410004
- Özden, M. (2008). Environmental awareness and attitudes of student teachers: An empirical research. *International Research in Geographical and Environmental Education*, *17*(1), 40–55. https://doi.org/10.2167/irgee227.0
- Praja, W. N. (2021). Kontribusi konsep Green Moral Dalam Mendukung SDGs di Era Revolusi Industri 4.0. *Jurnal Ilmiah Mimbar Demokrasi, 20*(2), 89–97. https://doi.org/10.21009/jimd.v20i2.20099
- Prihatiningsih, A. (2018). Students Environmental Awareness of Ar Ridho Nature School Semarang. *E3S Web of Conferences*, *31*, 09023. https://doi.org/10.1051/e3sconf/20183109023
- Rahmawati, Y., Taylor, E., Taylor, P. C., & Mardiah, A. (2023). Environmental sustainability in education: Integration of dilemma stories into a STEAM project in chemistry learning. *AIP Conference Proceedings*, *2540*(1), 040003. https://doi.org/10.1063/5.0106208
- Sandoval-Rivera, J. C. A. (2020). Environmental education and indigenous knowledge: Towards the connection of local wisdom with international agendas in the framework of the Sustainable Development Goals (SDGs). *Diaspora, Indigenous, and Minority Education, 14*(1), 14–24. https://doi.org/10.1080/15595692.2019.1652588
- Sarstedt, M., Ringle, C. M., & Hair, J. F. (2021). Partial least squares structural equation modeling. In *Handbook of market research* (pp. 587-632). Cham: Springer International Publishing. https://doi.org/10.1007/978-3-319-57413-4_15
- Simamora, R. E., & Saragih, S. (2019). Improving Students' Mathematical Problem Solving Ability and Self-Efficacy through Guided Discovery Learning in Local Culture Context. *International Electronic Journal of Mathematics Education*, 14(1), 61–72. https://eric.ed.gov/?id=EJ1227360
- Situmorang, R. P., & Tarigan, S. D. (2018). Cultivating students' environmental awareness by creating bottle garden in school: A qualitative study. *JPBI (Jurnal Pendidikan Biologi Indonesia)*, *4*(3), 263–270. https://doi.org/10.22219/jpbi.v4i3.6785
- Sivamoorthy, M., Nalini, R., & Kumar, C. (2013). Environmental awareness and practices among college students. *International Journal of Humanities and Social Science Invention*, *2*(8), 11–15. https://www.ijhssi.org/papers/v2(8)/Version-3/C0283011015.pdf
- Sivamoorthy, M., Nalini, R., & Kumar, C. S. (n.d.). *Environmental Awareness and Practices among College Students*.
- Strieder Philippssen, J., Soares Angeoletto, F. H., & Santana, R. G. (2017). Education level and income are important for good environmental awareness: A case study from south Brazil. *Ecología Austral*, 27(1), 39–44.
- Tanu, I. K. (2016). Pembelajaran Berbasis Budaya dalam Meningkatkan Mutu Pendidikan di Sekolah. *Jurnal Penjaminan Mutu*, 2(01), Article 01. https://doi.org/10.25078/jpm.v2i1.59

- Taylor, P. C., & Taylor, E. (2019). Transformative STEAM education for sustainable development. In *Empowering science and mathematics for global competitiveness* (pp. 125–131). CRC Press.
- Thor, D., & Karlsudd, P. (2020). Teaching and fostering an active environmental awareness design, validation and planning for action-oriented environmental education. *Sustainability*, *12*(8), 3209. https://doi.org/10.3390/su12083209
- TtLlKIDOU, I., Aoamson, I., & Sarmanidt, C. (2002). The measurement instrument of ecologically-conscious consumer behaviour. 4.
- Türkoğlu, B. (2019). Opinions of Preschool Teachers and Pre-Service Teachers on Environmental Education and Environmental Awareness for Sustainable Development in the Preschool Period. *Sustainability*, 11(18), Article 18. https://doi.org/10.3390/su11184925
- UNICEF. (2022). Indonesia: Nearly 70 Per Cent of Household Drinking Water Sources Contaminated by Faecal Waste. https://www.unicef.org/indonesia/press-releases/indonesia-nearly-70-centhousehold-drinking-water-sources-contaminated-faecal-waste
- Uzzell, D. L. (2000). The psycho-spatial dimension of global environmental problems. *Journal of Environmental Psychology*, *20*(4), 307–318. https://doi.org/10.1006/jevp.2000.0175
- Wong, K.-K. (2003). The Environmental Awareness of University Students in Beijing, China. *Journal of Contemporary China*, *12*(36), 519–536. https://doi.org/10.1080/10670560305472
- Zsóka, Á., Szerényi, Z. M., Széchy, A., & Kocsis, T. (2013). Greening due to environmental education? Environmental knowledge, attitudes, consumer behavior and everyday pro-environmental activities of Hungarian high school and university students. *Journal of Cleaner Production, 48*, 126–138. https://doi.org/10.1016/j.jclepro.2012.11.030