

ECONOSAINS ECONOSAINS

http://journal.unj.ac.id/unj/index.php/econosains/

The Influence Of E-Service Quality and Price On Customer Satisfaction In Forming Repurchase Intention

Wil Gania Nopenita

Faculty of Economics, Universitas Negeri Jakarta wilgania.nopnt@gmail.com

ABSTRACT

The purpose of this study was to determine 1) the effect of e-service quality on customer satisfaction 2) the effect of price on customer satisfaction 3) the effect of e-service quality on repurchase intention 4) the effect of price on repurchase intention and 5) the effect of customer satisfaction on repurchase intention. The sample of this research is 200 respondents who are J. Coconsumers who have purchased through a delivery website in the Greater Jakarta area. This research uses a purposive sampling technique. The SEM method used in this study uses SPSS software version 25 and AMOS version 26. The results show that 1) e-service quality has a positive and significant effect on customer satisfaction, 2) price has a positive and significant effect on repurchase intention, 4) price has a positive and significant impact on customer satisfaction. significant effect on repurchase intention, and 5) customer satisfaction has a positive and significant effect on repurchase intention.

Keywords:

E-Service Quality, Price, Customer Satisfaction, Repurchase Intention, Website Delivery, COVID-19

Received: November 29th, 2021 Accepted: December 15th, 2021 Publish: December 29th, 2021

How to Cite:

Nopenita, Will Gania (2021). *The Influence Of E-Service Quality and Price On Customer Satisfaction In Forming Repurchase Intention.* Econosains, 19(2), P 41-54

^{*} The Influence of E-Service Quality and Price on Customer Satisfaction in Forming Repurchase Intention

^{*} https://doi.org/10.21009/econosains.0192.05

INTRODUCTION

At the moment, the development of digital technology in Indonesia is growing rapidly. The development of increasingly sophisticated digital technology has led to an increasing number of people using the internet to facilitate their activities. The development of digital technology has also changed people's lifestyles which are usually done conventionally (offline) to all digital or online.

In line with the above phenomenon, the increase in internet users is also caused by government regulations. Starting from the beginning of 2020, the government urges all people not to carry out activities in public places and to stay active at home. This is due to the emergence of a virus outbreak that originated in China, namely Coronavirus or Covid-19. To prevent the spread of the virus, the government has imposed Pembatasan Sosial Berskala Besar (PSBB) and Pemberlakuan Pembatasan Kegiatan Masyarakat (PPKM).

imposition of The these restrictions had a negative impact on various industrial sectors. In particular, beverage the food and industry experienced a decline in revenue in every restaurant and cafe. The decline in revenue caused most restaurants and cafes to close and transform from offline to online. The perceived impact makes restaurants and cafes have to optimize product sales online to survive in business competition. Therefore, buying and selling transactions with consumers can continue to be carried out without violating government regulations through electronic services or e-services.

J.Co Donuts & Coffee or commonly known as J.Co is a fast food

restaurant from Indonesia that specializes in doughnuts and coffee and has pioneered its business in several countries. Since the Covid-19 pandemic, J.Co closed most of its outlets in various cities and transformed into an e-service by using a delivery website. This makes J.Co get a lot of complaints from consumers about the inefficient quality of electronic services (e-service quality).

In addition, many consumers also consider that the price offered by J.Co is quite high when compared to its competitors. So that it makes consumers dissatisfied with the e-service quality and prices offered by J.Co and can cause a decrease in repurchase intention for J.Co customers. Based on the phenomena that have been described above, to find out more, researchers are encouraged to examine the effect of e-service quality and price on customer satisfaction in forming repurchase intentions.

LITERATURE REVIEW Repurchase Intention

Repurchase intention is defined as the customer's desire to repurchase products from the same company, with benefits obtained based on their experience with the products that have been purchased (Hellier et al., 2003). According to Handoko (2017), purchase is a purchase that has been made by consumers of a product and buys it back for the umpteenth time in the future. Furthermore, it is further explained by Rahmawati, Prihastuty & Azis (2018) that the intention to repurchase a product in the future is created through consumer interest in goods or services that provide benefits to consumer expectations. Based on the theory above, it can be concluded that a

^{*} The Influence of E-Service Quality and Price on Customer Satisfaction in Forming Repurchase Intention

^{*} https://doi.org/10.21009/econosains.0192.05

repurchase intention is an act of consumers who will make repeat purchases in the future because a customer's perceived value is fulfilled based on previous experience.

Customer Satisfaction

(2010),According to Yamit customer satisfaction is the result (outcome) that is felt by the customer or the use of the product, both goods and services, which are equal to or exceed the expectations desired by consumers. Lovelock & Wirtz (2011)defines satisfaction as an attitude that is decided based on the experience gained by the buyer. Then re-explained by Kotler & Keller (2013) that customer satisfaction is a feeling of pleasure or disappointment of a consumer that arises because of comparing the perceived performance of the product (or result) to their expectations. Based on the theory that has been described previously, it can be concluded that customer satisfaction is the result obtained by customers from fulfilling their expectations based on the goods or services provided by the seller.

E-Service Quality

Santos (2003) defines e-service quality as an overall evaluation and customer assessment of the superiority and quality of electronic service delivery in the virtual market. The quality of electronic services has the potential to increase attractiveness, and customer retention, and can maximize the online competitive advantage of e-commerce. The definition of e-service quality according to Zeithaml, Bitner & Gremler (2009) is the extent to which a website provides convenience in shopping, buying efficiently and product delivery

effectively. Furthermore, Ladhari (2010) explains that the concept of e-service quality extends from the pre-purchase phase (ease of use, product information, ordering information, and protection of personal information) to the post-purchase phase (shipping, customer support, fulfilment, and return policy). Based on the theory that has been decomposed, it can be concluded that e-service quality is the development of traditional service quality into electronic service quality that provides convenience in shopping.

Price

According to Kotler & Armstrong (2011) price is the amount of money charged for a product, against the total value exchanged by consumers. The value will be exchanged for the benefits of owning or using the goods or services. Then Tjiptono (2019) also explained that price is one of the important aspects of consideration in marketing planning, market analysis and sales forecasting and is a crucial aspect in assessing a brand with competitors. According to Utami (2017) price is closely related to the basic value of customer expectations in creating a shadow and transaction experience. It can be concluded that the price is the value of money spent to get the desired goods or services.

Research Hypothesis

The following are the initial assumptions in this study:

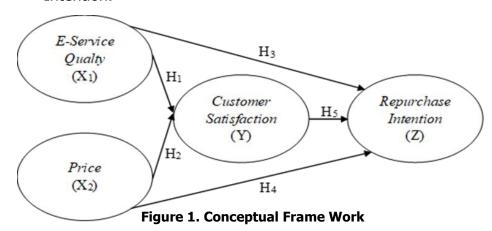
- H1: There is a positive and significant influence between E-Service Quality on Customer Satisfaction.
- H2: There is a positive and significant influence between Price on Customer Satisfaction.

^{*} The Influence of E-Service Quality and Price on Customer Satisfaction in Forming Repurchase Intention

^{*} https://doi.org/10.21009/econosains.0192.05

- H3: There is a positive and significant influence between E-Service Quality on Repurchase Intention.
- H4: There is a positive and significant influence between Price and Repurchase Intention.
- H5: There is a positive and significant influence between Customer Satisfaction on Repurchase Intention.

Satisfaction, and the dependent variable Repurchase Intention.



Source: Processed by Researchers (2021)

METODHOLOGY

The research method used in this research is the quantitative method. The population in this study are consumers who have made purchases through the J.Co Donuts & Coffee delivery website at least twice in the last six months. This study uses a purposive sampling technique by taking 200 samples as respondents. The results of the data from this study will be processed and analyzed using the Structural Equation Model (SEM) method which will be operated with AMOS software version 26 and SPSS version 25. The variables contained in this study include the independent variable E-Service Quality, and Price, the mediating variable Customer

RESULT AND DISCUSSION Validity and Reliability Test Results

Table 1 EFA and Cronbach's Alpha of E-Service Quality

Item	Indicator	a = 0,901
ESQ2	J.Co delivery website is well organized	0,774
ESQ6	J.Co delivery website has adequate security	0,766
ESQ3	Quick and easy to complete transactions via the J.Co delivery website	0,758
ESQ7	J.Co provides fast service through website delivery	0,743
ESQ4	It's easy to find what I need on the J.Co delivery website	0,731
ESQ1	J.Co's delivery website is visually appealing	0,721
ESQ8	J.Co is always willing to handle complaints and help customers	0,711
ESQ5	Online transactions with the J.Co delivery website are error-free	0,698
ESQ9	J.Co instils trust in customers in using website delivery	0,697
ESQ10	J.Co delivery website provides food and beverage recommendations based on customer preferences	0,692

Source: Author (2021)

Table 1 shows that the E-Service Quality variable has 10 indicators, with factor

^{*} The Influence of E-Service Quality and Price on Customer Satisfaction in Forming Repurchase Intention

^{*} https://doi.org/10.21009/econosains.0192.05

loadings ranging from 0.692 to 0.774 which shows that all ESQ indicators are valid. Then, this variable also has a Cronbach's Alpha value of = 0.901, which means this variable can be trusted.

Table 1. EFA and Cronbach's Alpha of Price

Item	Indicator	/		
P1	J.Co provides affordable prices	0,856		
P2	J.Co provides competitive prices	0,768		
P3	J.Co often offers special offers or occasional offers	0,847		
P4	J.Co provides good service worth the price	0,852		
P5	In general, J.Co's price is acceptable	0,833		

Source: Author (2021)

Table 2 shows that the Price variable has five indicators, with factor loadings ranging from 0.768 to 0.856 which indicates that all ESQ indicators are valid. Then, this variable also has a Cronbach's Alpha value of = 0.888, which means this variable can be trusted.

Table 3. EFA and Cronbach's Alpha of Customer Satisfaction

Item	Indicator	a = 0,900
CS1	I am satisfied with my decision to use the J.Co delivery website	,878
CS2	Based on all my experiences with this J.Co delivery website, I am very satisfied	,859
CS3	I thought I did the right thing when I decided to use this J.Co delivery website	,888,
CS4	I always get what I want from the delivery website J.Co	,843
CS5	I continue to use the ordering service from the delivery website J.Co	,777

Source: Author (2021)

The table above shows that the Customer Satisfaction variable has five indicators, with factor loadings ranging from 0.777 to 0.888 which indicates that all ESQ indicators are valid. Then, this variable also has a Cronbach's Alpha value of =

0.900 which means this variable can be trusted.

Table 4. EFA and Cronbach's Alpha of Repurchase Intention

Item	Indicator	a = 914
RI1	I will make more purchases through this J.Co delivery website in the future	,880
RI2	I will intensify purchases through this J.Co delivery website	,872
RI3	If I could, I would like to continue to use this J.Co delivery website to buy food and drinks	,868
RI4	I intend to continue buying food and drinks through this J.Co delivery website	,887
RI5	I would like to introduce and recommend this J.Co delivery website to others	,811

Source: Author (2021)

The table above shows that the Repurchase Intention variable has five indicators, with factor loadings ranging from 0.811 to 0.887 which shows that all ESQ indicators are valid. Then, this variable also has a Cronbach's Alpha value of = 0.914, which means this variable can be trusted.

Hypothesis Test

The model of each variable that has been analyzed through Confirmatory Factor Analysis is modified to obtain the goodness of fit value, after which the full SEM model is tested. This full model test is carried out to see whether each of the variables involved completely meets the goodness of fit requirements or not. The results of SEM processing using AMOS are shown in Figure 2 below.

^{*} The Influence of E-Service Quality and Price on Customer Satisfaction in Forming Repurchase Intention

^{*} https://doi.org/10.21009/econosains.0192.05

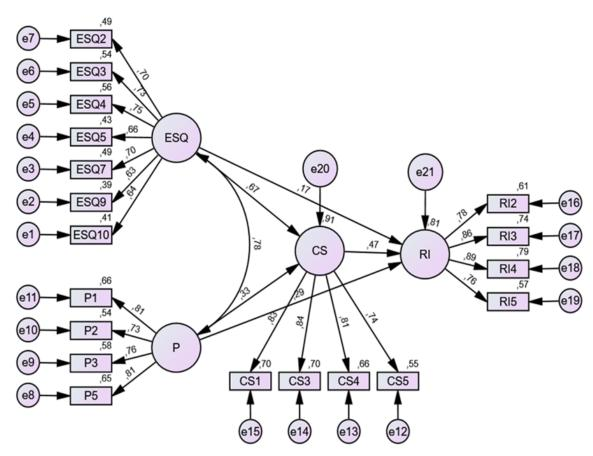


Figure 2. First Order Construct Full Model

Source: Author (2021)

Table 2. The goodness of Fit Full Model

Item	Value	Description
Chi-square	238,858	
DF	146	
Probability	0,000	Poor fit
CMIN/DF	1,636	Good fit
AGFI	0,858	Marginal fit
GFI	0,891	Marginal fit
TLI	0,955	Good fit
RMSEA	0,057	Good fit
CFI	0,962	Good fit

Source: Author (2021)

Based on the goodness of fit table above, it can be concluded that the model cannot be said to be fit. This is because there are index values that do not meet the requirements, namely Probability = 0.000, AGFI = 0.858 and GFI = 0.891. Therefore, it is necessary to modify the construct by re-testing by reducing several indicators, so that the researcher gets a full construct model that meets the fit criteria. This can be done by looking at the output modification indices.

In the full model test after modification, two indicators were reduced from the e-service quality variable, namely ESQ9 and ESQ10, one indicator from the price variable, namely P2, one indicator from the customer satisfaction variable, namely CS5, and no reduction was made to indicators from the repurchase intention variable. This

^{*} The Influence of E-Service Quality and Price on Customer Satisfaction in Forming Repurchase Intention

^{*} https://doi.org/10.21009/econosains.0192.05

is done so that the construct being tested meets the fit requirements, so that the remaining five indicators are for E-Service Quality, the remaining three indicators are for Price, and the remaining three indicators are for Customer Satisfaction.

In the full model test after modification, two indicators were reduced from the e-service quality variable, namely ESQ9 and ESQ10, one indicator from the price variable, namely P2, one indicator from the customer satisfaction variable, namely CS5, and no reduction was made to indicators from

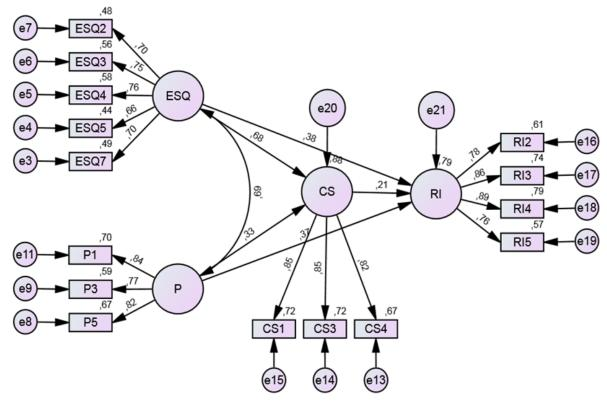


Figure 3. First Order Construct Full Model After Modification

Source: Author (2021)

Table 3. The goodness of Fit Full Model
After Modification

Item	Value	Description		
Chi-square	95,246			
DF	84			
Probability	0,189	Good fit		
CMIN/DF	1,134	Good fit		
AGFI	0,918	Good fit		
GFI	0,942	Good fit		
TLI	0,993	Good fit		
RMSEA	0,026	Good fit		
CFI	0,994	Good fit		

Source: Author (2021)

the repurchase intention variable. This is done so that the construct being tested meets the fit requirements, so that the remaining five indicators are for E-Service Quality, the remaining three indicators are for Price, and the remaining three indicators are for Customer Satisfaction.

^{*} The Influence of E-Service Quality and Price on Customer Satisfaction in Forming Repurchase Intention

^{*} https://doi.org/10.21009/econosains.0192.05

Table 4. Hypothesis Testing Results

Hypothesis	Variable			C.R	Р	Results
H ₁	E-Service Quality	\rightarrow	Customer Satisfaction	7,235	***	Accepted
H ₂	Price	\rightarrow	Customer Satisfaction	4,284	***	Accepted
H ₃	E-Service Quality	\rightarrow	Repurchase Intention	0,916	0,359	Rejected
H ₄	Price	\rightarrow	Repurchase Intention	2,052	0,04	Accepted
H ₅	Customer Satisfaction	\rightarrow	Repurchase Intention	3,509	***	Accepted

Source: Author (2021)

The following is an explanation of each of the hypotheses of this study based on the table of hypothesis testing results above:

- 1. H1 = E-Service Quality has a positive and significant effect on Customer Satisfaction
 - The hypothesis test of E-Service Quality on Customer Satisfaction is accepted, this is because the p-values owned are smaller than 0.05, which is 0.000. Then it is supported by the C.R value which has met a value greater than 1.96, which is 7.235. It can be concluded that the first hypothesis is accepted.
- 2. H2 = Price has a positive and significant effect on Customer Satisfaction
 - The Price hypothesis test on Customer Satisfaction is accepted, this is because the p-values owned are smaller than 0.05. which is 0.000. Then it is supported by the C.R value which has met a value greater than 1.96, which is 4.284. It can be concluded that the second hypothesis is accepted.
- 3. H₃ = E-Service Quality has a positive and significant effect on Repurchase Intention

The hypothesis test of E-Service Quality on Repurchase Intention is rejected, this is because the P value is

- greater than 0.05, which is 0.359. Then the C.R value does not support because it does not meet the value greater than 1.96, which is 0.916. It can be concluded that the third hypothesis is rejected.
- 4. H₄ = Price has a positive and significant effect on Repurchase Intention
 - Price's hypothesis test on Repurchase Intention is accepted, this is because the P values owned are smaller than 0.05, which is 0.04. Then it is supported by the C.R value which has met a value greater than 1.96, which is 2.052. It can be concluded that the fourth hypothesis is accepted.
- 5. H_5 = Customer Satisfaction has a positive and significant effect on Repurchase Intention

The hypothesis test of Customer Satisfaction on Repurchase Intention is accepted, this is because the p-values are smaller than 0.05, which is 0.000. Then it is supported by the C.R value which has met a value greater than 1.96, which is 3.509. It can be concluded that the fifth hypothesis is accepted.

CONCLUSION

Based on the results of research and testing that have been carried out, the conclusions that can be drawn are that E-Service Quality has been proven to have a positive and significant effect on Customer Satisfaction. Through the results of this test, it can be proven that the better the E-Service Quality provided by the company, the better the level of Customer Satisfaction. Price is proven to have a positive and significant effect on Customer Satisfaction. Through the results of this test, it can be proven that

^{*} The Influence of E-Service Quality and Price on Customer Satisfaction in Forming Repurchase Intention

^{*} https://doi.org/10.21009/econosains.0192.05

the better the price offered by the company, the better the level of satisfaction felt by the customer. E-Service Quality does not have a positive and significant effect on Repurchase Intention. Through the results of this test, it can be seen that even though the E-Service Quality provided by the company is very good, it does not guarantee that customers will intend to repurchase at J.Co through the J.Co delivery website. Price is proven to have a positive and significant effect on Repurchase Intention. The results of this test, prove that an affordable price and the services provided can make customers satisfied and plan to make repeat purchases at J.Co through the website. J.Co deliverv Customer Satisfaction is proven to have a positive and significant effect on Repurchase Intention. Through the results of this test, it can be proven that the higher the level of satisfaction felt by the customer, the higher the customer's intention to repurchase at J.Co through the J.Co delivery website.

Suggestions

- Further research can use e-service quality variables with different research objects considering that the digital marketing era is growing rapidly.
- Further research can use the object of this research, but with different variables, because there are still many variables that have the potential to be developed such as post-usage usefulness, behavioural intention Yeo, Goh & Rezaei (2017), e-recovery

- service quality and loyalty intention (Zehir & Narcıkara, 2016).
- Further research can be carried out with a wider range, both in terms of area coverage, number of samples and research models.

REFERENCES

- Abdullah, T., & Tantri, F. (2012). *Manajemen Pemasaran*. Rajawali.
- Alvianna, S. (2017). Analisis Pengaruh Harga, Produk dan Kualitas Layanan terhadap Kepuasan Wisatawan di Taman Wisata Air Wendit Kabupaten Malang. *Jurnal Pariwisata Pesona*, 2(1).
- Bintarti, S. (2015). *Metodologi Penelitian Ekonomi Manajemen*. Mitra Wacana Media.
- Cao, Y., Gruca, T. S., & Klemz, B. R. (2003). Internet Pricing, Price Satisfaction, and Customer Satisfaction. *International Journal of Electronic Commerce*, 8(2), 31–50.
- Chen, C. M., Yang, H. W., Li, E. Y., & Liu, C. C. (2015). How Does Hotel Pricing Influence Guest Satisfaction by The Moderating Influence of Room Occupancy? *International Journal of Hospitality Management*, 49, 136–138.
- Chiu, W., & Cho, H. (2019). E-Commerce Brand: The Effect of Perceived Brand Leadership on Consumers' Satisfaction and Repurchase Intention on E-Commerce Websites. Asia Pacific Journal of Marketing and Logistics, 33(6), 1339–1362.

^{*} The Influence of E-Service Quality and Price on Customer Satisfaction in Forming Repurchase Intention

^{*} https://doi.org/10.21009/econosains.0192.05

- Choi, E. J., & Kim, S. H. (2013). The Study of the Impact of Perceived Quality and Value of Social Enterprises on Customer Satisfaction and Re-purchase intention. *International Journal of Smart Home*, 7(1), 239–252.
- Chou, S. W., & Hsu, C. S. (2016). Understanding Online Repurchase Intention: Social Exchange Theory and Shopping Habit. *Information Systems and E-Business Management*, 14(1), 19–45.
- Demir, A., Maroof, L., Sabbah Khan, N. U., & Ali, B. J. (2020). The Role of E-Service Quality in Shaping Online Meeting Platforms: A Case Study from Higher Education Sector. *Journal of Applied Research in Higher Education*.
- Dewi, S. J. K., & Andjarwati, A. L. (2018). Pengaruh Kualitas Produk dan Harga terhadap Niat Beli Ulang dengan Kepuasan sebagai Variabel Intervening (Studi pada Pelanggan Jilbab Rabbani di Surabaya Jawa Timur. *Jurnal Ilmu Manajemen (JIM)*, *6*(3), 248–258.
- El-Adly, M. I. (2019). Modelling the Relationship between Hotel Perceived Value, Customer Satisfaction, and Customer Loyalty. *Journal of Retailing and Consumer Services*, 50, 322–332. https://doi.org/10.1016/j.jretconser . 2018.07.007
- Ghozali, I. (2013). *Aplikasi Analisis Multivariate Dengan Program IBM SPSS 21 Update PLS Regresi*. Badan Penerbit Universitas Diponegoro.
- Hair Jr, J. F., Black, W. C., Babin, B. J., &

- Anderson, R. E. (2013). *Multivariate Data Analysis* (7th ed.). Pearson Education Limited.
- Handoko, T. H. (2017). *Manajemen* (2nd ed.). BPFE.
- Hartano, B. (2012). *Ekonomi Bisnis Perternakan*. Ub Press.
- Hellier, P. K., Geursen, G. M., Carr, R. A., & Rickard, J. A. (2003). Customer Repurchase Intention: A General Structural Equation Model. In *European Journal of Marketing* (Vol. 37, Issue 11/12). https://doi.org/10.1108/03090560310495456
- Herington, C., & Weaven, S. (2009). E-Retailing by Banks: E-Service Quality and its Importance to Customer Satisfaction. *European Journal of Marketing*, *43*(9), 1220–1231.
- Hong, B., & Brahmana, R. K. (2016).
 Pengaruh Service Quality, Perceived
 Value, Customer Satisfaction
 terhadap Repurchase Intention
 Pelanggan di Resto Buro Bar
 Surabaya. *Jurnal Strategi Pemasaran, 3*(1), 1–12.
- Hongdiyanto, C., Padmalia, M., Gosal, G. G., & Wahanadie, D. V. (2020). The Influence of E-Service Quality and Etowards Repurchase Recovery Intention on Online Shop Surabaya: The Mediating Role of Customer Loyalty. DeReMa (Development Research of Management): Jurnal Manajemen, *15*(2), 209–226.
- Hume, M., & Mort, G. S. (2010). The Consequence of Appraisal Emotion, Service Quality, Perceived Value and

^{*} The Influence of E-Service Quality and Price on Customer Satisfaction in Forming Repurchase Intention

^{*} https://doi.org/10.21009/econosains.0192.05

- Customer Satisfaction on Repurchase Intent in the Performing Arts. *Journal of Services Marketing*, 24(2), 170–182.
- Indoneisa, C. (2021). *1.600 Restoran Tutup Akibat Corona, Pegawai Kerja Serabutan*. https://www.cnnindonesia.com/ekonomi/20210118175929-92-595291/1600-restoran-tutup-akibat-corona-pegawai-kerja-serabutan
- Jones, M. A., Mothersbaugh, D. L., & Beatty, S. E. (2003). The Effects of Locational Convenience on Customer Repurchase Intentions Across Service Types. *Journal of Services Marketing*, 17(7), 701–712. https://doi.org/10.1108/088760403 10501250
- Junaidi, N. W., & Sugiharto, S. (2015).

 Analisa Pengaruh Customer Value terhadap Repurchase Intention dengan Customer Satisfaction sebagai Variabel Intervening di Pisa Kafe Manyar Surabaya. *Jurnal Manajemen Pemasaran Petra*, 3(1), 1–12.
- Kalia, P., & Paul, J. (2020). E-Service Quality and E-Retailers: Attribute-Based Multi-Dimensional Scaling. Computers in Human Behavior, 115.
- Kassim, N., & Abdullah, N. A. (2010). The Effect of Perceived Service Quality Dimensions on Customer Satisfaction, Trust, and Loyalty in E-Commerce Settings. *Asia Pacific Journal of Marketing and Logistics*, 22(3), 351–371.
- Kim, J., Jin, B., & Swinney, J. L. (2009). The Role of Etail Quality, E-Satisfaction and E-trust in Online

- Loyalty Development Process. Journal of Retailing and Consumer Services, 16(4), 239–247.
- Kominfo. (2020). Dirjen PPI: Survei Penetrasi Pengguna Internet di Indonesia Bagian Penting dari Transformasi Digital. https://kominfo.go.id/content/detail/30653/dirjen-ppi-survei-penetrasi-pengguna-internet-di-indonesia-bagian-penting-dari-transformasi-digital/0/berita_satker
- Kontan. (2021). PSBB Diberlakukan lagi, Apkrindo: Pendapatan Restoran dan Kafe bakal Kembali Merosot. https://industri.kontan.co.id/news/p sbb-diberlakukan-lagi-apkrindopendapatan-restoran-dan-kafebakal-kembali-merosot
- Kotler, P., & Amstrong, G. (2011). *Marketing an Introduction* (10th ed.). Pearson.
- Kotler, P., & Keller, K. L. (2013). *Marketing Management* (14th ed.). Pearson Education.
- Ladhari, R. (2010). Developing E-service Quality Scales: A Literature Review. *Journal of Retailing and Consumer Services*, 17(6), 464–477. https://doi.org/10.1016/j.jretconser .2010.06.003
- Lee, G. G., & Lin, H. F. (2005). Customer Perceptions of E-Service Quality in Online Shopping. *International Journal of Retail and Distribution Management, 33*(2), 161–176.
- Li, Z., Zeng, Q., & Cheng, X. (2019).

 Mechanism Study of Repurchase
 Intention in Cross-Border ECommerce. In International

^{*} The Influence of E-Service Quality and Price on Customer Satisfaction in Forming Repurchase Intention

^{*} https://doi.org/10.21009/econosains.0192.05

- Conference on Management Science and Engineering Management.
 Springer International Publishing.
- Lovelock, C., & Wirtz, J. (2011). *Services Marketing* (7th ed.). Pearson Education.
- Malhotra, N. K. (2010). *Marketing Research an Applied Orientation*. Pearson Education.
- Matzler, K., Würtele, A., & Renzl, B. (2006). Dimensions of Price Satisfaction: A Study in the Retail Banking Industry. *International Journal of Bank Marketing*, *24*(4), 216–231.
- Nugroho, H., Suhud, U., & Rochyati, R. (2019). Penerapan Pengembangan Teori Technology Acceptance Model (TAM) dan Motivasi terhadap Intensi Mahasiswa di Jakarta untuk Menggunakan Tablet. Communicare: Journal of Communication Studies, 5(1), 45–64.
- Pinem, A. A., Immanuella, I. M., Hidayanto, A. N., Phusavat, K., & Meyliana. (2018). Trust and its Impact towards Continuance of Use in Government-to-Business Online Service. *Transforming Government: People, Process and Policy, 12*(3–4), 265–285.
- Purwanto, E. A., & Sulistyastuti, D. R. (2017). *Metode Penelitian Kuantitatif* (2nd ed.). Gava Media.
- Qalati, S. A., Yuan, L. W., Iqbal, S., Hussain, R. Y., & Ali, S. (2019). Impact of Price on Customer Satisfaction; Mediating Role of Consumer Buying Behavior in

- Telecoms Sector. *International Journal of Research*, *06*(04), 150–165.
- Rahmadani, F., Suardana, I. M., & Samudra, H. (2019). Pengaruh Kualitas Pelayanan, Produk, Harga dan Lokasi terhadap Loyalitas dengan Kepuasan Pelanggan sebagai Intervening pada UD. Eva Group Mataram. *VALID Jurnal Ilmiah*, *16*(1), 123–135.
- Rahmawati, A. P., Prihastuty, R., & Azis, A. (2018). Pengaruh Kepuasan Konsumen terhadap Repurchase Intention. *Intuisi: Jurnal Psikologi Ilmiah*, *10*(3), 293–298.
- Rita, P., Oliveira, T., & Farisa, A. (2019). The Impact of E-Service Quality and Customer Satisfaction on Customer Behavior in Online Shopping. *Heliyon*, *5*(10).
- Santos, J. (2003). E-service Quality: A Model of Virtual Service Quality Dimensions. *Managing Service Quality: An International Journal*, 13(3), 233–246.
- Sari, A., Ambarwati, D. A. S., & Ramelan, M. R. (2020). The Mediation Relationship of Customer Satisfaction between Service Quality and Repurchase Intention on E-Commerce in Indonesia. *Jurnal Manajemen Dan Pemasaran Jasa*, 13(1), 137.
- Schiffman, L. G., & Kanuk, L. L. (2010). *Consumer Behavior* (10th ed.). Pearson Education.
- Shin, J. I., Chung, K. H., Oh, J. S., & Lee, C. W. (2013). The Effect of Site Quality on Repurchase Intention in

^{*} The Influence of E-Service Quality and Price on Customer Satisfaction in Forming Repurchase Intention

^{*} https://doi.org/10.21009/econosains.0192.05

- Internet Shopping through Mediating Variables: The Case of University Students in South Korea. *International Journal of Information Management*, *33*(3), 453–463.
- Sihombing, I. K., & Dewi, I. S. (2019). *Pemasaran dan Manajemen Pasar*. Deepublish.
- Singh, S., & Alok, S. (2021). Drivers of Repurchase Intention of Organic Food in India: Role of Perceived Consumer Social Responsibility, Price, Value, and Quality. *Journal of International Food & Agribusiness Marketing, 33*(2).
- Sintya, L. I., Lapian, J. S. L. H. V, & Karuntu, M. M. (2018). Pengaruh Harga dan Kualitas Layanan terhadap Kepuasan Pelanggan Jasa Transportasi Go-Jek Online pada Mahasiswa Feb Unsrat Manado. *Jurnal EMBA: Jurnal Riset Ekonomi, Manajemen, Bisnis Dan Akuntansi, 6*(3), 1778–1787.
- Stanton, W. J. (2016). *Prinsip Pemasaran* (7th ed.). Erlangga.
- Subaebasni, S., Risnawaty, H., & Wicaksono, A. A. (2019). Effect of Brand Image, the Quality and Price on Customer Satisfaction and Implications for Customer Loyalty PT Strait Liner Express in Jakarta. *International Review of Management and Marketing*, *9*(1), 90–97.
- Sugiyono. (2015). *Metode Penelitian Kombinasi (Mix Methods)*. Alfabeta.
- Sugiyono. (2018). *Metode Penelitian Kuantitatif, Kualitatif dan R & D* (26th ed.). Alfabeta.

- Suhaily, L., & Soelasih, Y. (2017). What Effects Repurchase Intention of Online Shopping. *International Business Research*, *10*(12).
- Tjiptono, F. (2019). *Strategi Pemasaran* (4th ed.). Andi.
- Tribunnews. (2020). Pandemi Covid-19
 Buat Gaya Hidup Berubah dari
 Konvensional ke Platform Digital.
 https://www.tribunnews.com/lifesty
 le/ 2020/06/18/pandemi-covid-19buat-gaya-hidup-berubah-darikonvensional-ke-platform-digital
- Uddin, M. B. (2019). Customer Loyalty in the Fast Food Restaurants of Bangladesh. *British Food Journal*, 121(11), 2791–2808.
- Utami, C. W. (2017). *Manajemen Ritel:*Strategi dan Implementasi
 Operasional Bisnis Ritel Modern di
 Indonesia (2nd ed.). Salemba
 Empat.
- VO, N. T., Chovancová, M., & Tri, H. T. (2019). The Impact of E-service Quality on the Customer Satisfaction and Consumer Engagement Behaviors toward Luxury Hotels. *Journal of Quality Assurance in Hospitality and Tourism*, *21*(5), 499–523.
- Wiranto, I. I. J., & Husin, H. A. (2016).
 Relationship between Customer
 Satisfaction and Repurchase
 Intention on McDonald's Kuala
 Lumpur. *BERJAYA Journal of*Services & Management, 6, 70–79.
- Yamit, Z. (2010). *Manajemen Kualitas Produk & Jasa*. Ekonisia.
- Yeo, V. C. S., Goh, S. K., & Rezaei, S.

^{*} The Influence of E-Service Quality and Price on Customer Satisfaction in Forming Repurchase Intention

^{*} https://doi.org/10.21009/econosains.0192.05

- (2017). Consumer Experiences, Attitude and Behavioral Intention toward Online Food Delivery (OFD) Services. *Journal of Retailing and Consumer Services*, *35*(December 2016), 150–162.
- Zehir, C., & Narcıkara, E. (2016). E-Service Quality and E-Recovery Service Quality: Effects on Value Perceptions and Loyalty Intentions. *Procedia - Social and Behavioral Sciences, 229*, 427–443.
- Zeithaml, V., Bitner, M. J., & Gremler, D. D. (2009). *Services Marketing: Integrating Customer Focus Across the Firm* (5th ed.). McGraw-Hill.
- Zhou, R., Wang, X., Shi, Y., Zhang, R., Zhang, L., & Guo, H. (2018). Measuring E-Service Quality and its Importance to Customer Satisfaction and Loyalty: An Empirical Study in a Telecom Setting. *Electronic Commerce Research*, 19(3), 477–499.

^{*} The Influence of E-Service Quality and Price on Customer Satisfaction in Forming Repurchase Intention

^{*} https://doi.org/10.21009/econosains.0192.05